Using the BrowZine App

Logging into the app

When you open the app for the first time you will be prompted to choose your library from an alphabetical list. Scroll down until you see Glasgow Caledonian University, or use the search bar, and select by tapping the name.

CHOOSE LIBRARY	
Q. Search	Cancel
	· ·
Georgetown College	c •
George Washington University - Himmelfarb Library	e • a
Georgia Institute of Technology	•
Georgia State University	k
Glasgow Caledonian University	m •
Gordon College – Jenks Library	р • г
Göteborgs Universitet	• t
Grande Prairie Regional College	
Greater Boston VAMC	× .
Greenwich Hospital	z

You will then be prompted to log in with your University Domain username and password.

CHOOSE LIB	RARY
	GCU Username
	GCU Password
This infor Your credent	mation is required to properly authenticate users into library resources. ials are safely encrypted on your iPad and never sent to Third Iron servers.

You will then be directed to the BrowZine app homepage.

Browsing journal titles

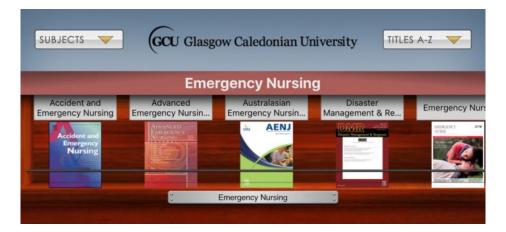
There are several ways you can browse our journal collections in BrowZine. You can use the Subjects tab to search different subject areas.

	asgow Caledonian University
All Subjects	
Arts and Humanities	»
Biological Sciences	»
Biomedical and Health Sciences	»
Business and Economics	»
Earth and Environmental Sciences	»
Engineering and Technology	»

Alternatively you can use the search box to find your specific area of interest.

	Glasgow
Search	
Q Nursing	Cancel
Search Results (13 subjects)	
Critical Care Nursing	>>
Emergency Nursing	>>
Geriatric Nursing	>>
Maternal, Pediatric, and Neonatal Nursing	>>

Once you select your area of interest you will be shown the associated journal titles. You can browse the different titles by dragging the icons from right to left.

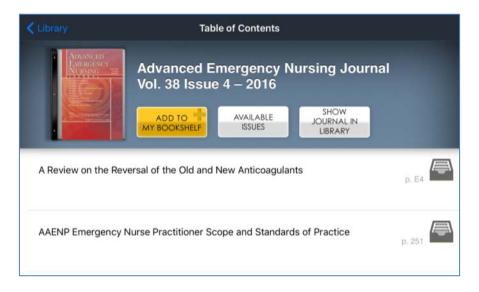


You can also use the Title A-Z to browse all the titles in our collection or the search box if you are looking for a specific title.

Tap Subjects to begin	Q. Search
	#
	19th Century Music
	3 Biotech
	3D Research
	4OR
	A
	AADE in practice
	The AAPS Journal
	AAPS PharmSciTech
	Abacus
	Abdominal Imaging
	Abhandlungen aus dem
	Mathematischen Seminar der Univ

Adding titles to My Bookshelf

You can track journal titles you are interested in by adding them to My Bookshelf. You will receive notifications when new issues are added. To add a title to My Bookshelf, tap the yellow Add to My Bookshelf icon on the journal homepage.



You will then be taken to your bookshelf, where you can drag and drop the journal icon onto your shelves.

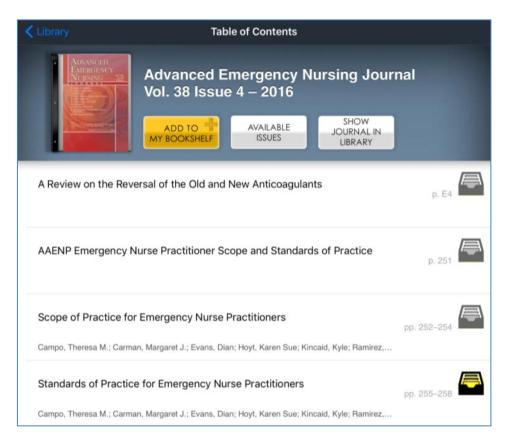


You can visit My Bookshelf at any time by using the menu at the bottom of the screen. Each user has four bookcases and you can customise these by adding different labels to the bookcases and shelves. Tap Edit at the top right hand side of the screen to edit the labels in the My Bookshelf area.

Scientific Journals	Edit
Line	<u> </u>
Nature ACS Chemical theBMJ (British Bilood Inature) Blood	
Biology	
Chemistry	
Accident and International Journal Market Company of Nursing Source Company Nursing Source	
Nursing	
Inverse Problems	
Mathematics	

Using My Articles

You can save any articles you are interested in to the My Articles section of BrowZine. To do this, tap on the grey folder icon next to the article title. This will then turn yellow and your chosen article will be saved.




You can access your saved articles by using the menu at the bottom of the screen. You can also customise any labels in this section by tapping Edit in the top right hand side of the screen.

+ My Articles	General Collection Edit
General Collection 3	Date Added Journal
	Standards of Practice for Emergency Nurse Practitioners Advanced Emergency Nursing Journal Campo, Theresa M.; Carman, Margaret J.; E Vol. 38 Issue 4, pp. 255-258, 2016.
	Nursing Students' Perceptions of Anecdotal Notes as Formative Feedback International Journal of Nursing Education Scholar Quance, Margaret Ann Vol. 13 Issue 1, 2016.
	Nutrigenomics Nature Grayson, Michelle Vol. 468 Issue 7327, p. S1, 2010.

Exporting citations to RefWorks

You can export the citations of journal articles you read in BrowZine directly to your Refworks account. To do this, tap the Share icon in the top right hand corner of the screen. You will then see the RefWorks icon under the heading Bibliographic Management.



Tap the RefWorks icon and the citation will be automatically sent to your RefWorks account.

Please note: if you have not already signed into RefWorks on your device, you may have to complete the sign in process first and then export the citation to RefWorks again.